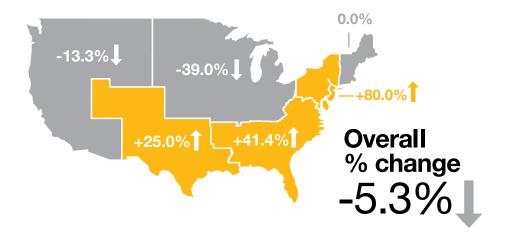
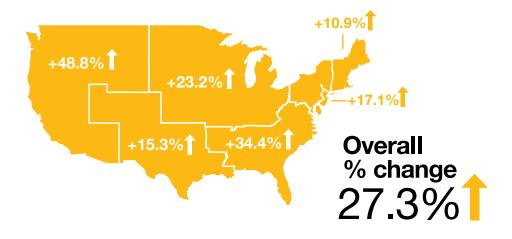


## Bank acquisitions through July 31, 2017

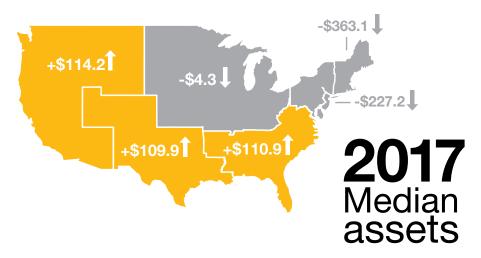
Bank acquisitions announced			
Mid-Atlantic	2016 2017	10 18	
Midwest	2016 2017	77 47	
New England	2016 2017	4 4	
Southeast	2016 2017	29 41	
Southwest	2016 2017	16 20	
West	2016 2017	15 13	



Median price/tangible book value of seller				
Mid-Atlantic	2016 2017	135.9% 159.1%		
Midwest	2016 2017	122.8% 151.3%		
New England	2016 2017	136.2% 151.1%		
Southeast	2016 2017	123.6% 166.1%		
Southwest	2016 2017	148.6% 171.4%		
West	2016 2017	133.6% 198.8%		



Median assets of seller (in millions)			
Mid-Atlantic	2016 2017	\$442.8 \$215.6	
Midwest	2016 2017	\$118.9 \$114.6	
New England	2016 2017	\$551.5 \$188.4	
Southeast	2016 2017	\$148.3 \$259.2	
Southwest	2016 2017	\$74.1 \$184.0	
West	2016 2017	\$156.1 \$270.3	



Source: SNL Financial, an offering of S&P Global Market Intelligence, July 31, 2017; data shown above compares the first seven months of 2016 and 2017

The information in this document is not – and is not intended to be – audit, tax, accounting, advisory, risk, performance, consulting, business, financial, investment, legal, or other professional advice. Some firm services may not be available to attest clients. The information is general in nature, based on existing authorities, and is subject to change. The information is not a substitute for professional advice or services, and you should consult a qualified professional adviser before taking any action based on the information. Crowe is not responsible for any loss incurred by any person who relies on the information discussed in this document. Visit www.crowe.com/disclosure for more information about Crowe LLP, its subsidiaries, and Crowe Global. © 2018 Crowe LLP.